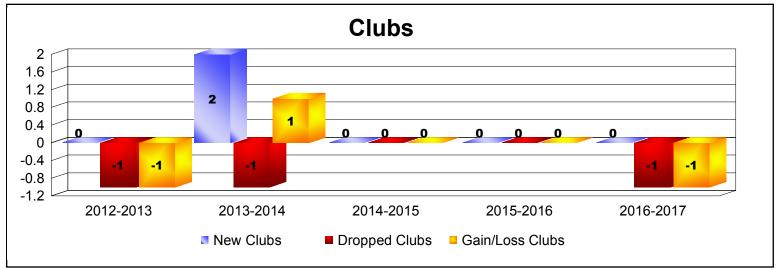
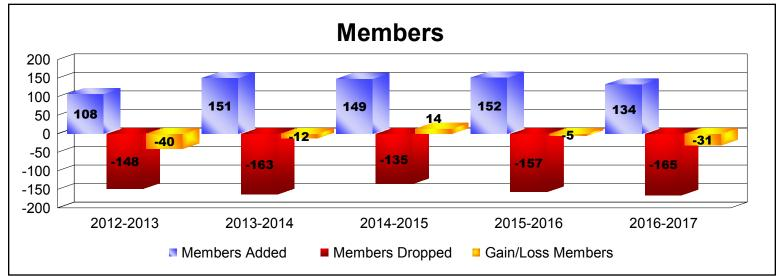
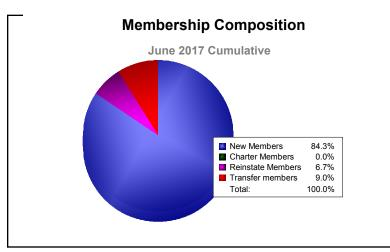
District 11 A2

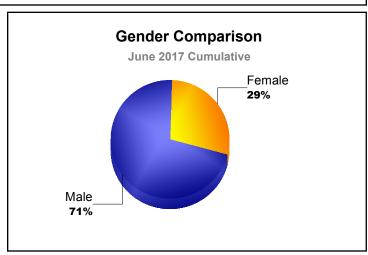
As of June 2017 Cumulative

Year	New Clubs	Dropped Clubs	Gain/ Loss Clubs	New Members	Charter Members	Reinstate Members	Transfer Members	Total Member Added	Total Members Dropped	Gain/ Loss Members
2012-2013	0	-1	-1	93	0	5	10	108	-148	-40
2013-2014	2	-1	1	86	46	7	12	151	-163	-12
2014-2015	0	0	0	131	5	7	6	149	-135	14
2015-2016	0	0	0	138	1	10	3	152	-157	-5
2016-2017	0	-1	-1	113	0	9	12	134	-165	-31
Average	0	-1	0	112	10	8	9	139	-154	-15









MBR0065 Page 1 of 1 7/21/2017 12:48:19PM